

FY12 Results 22 May 2012











DISCLAIMER --- Important Notice

This presentation has been prepared by Thorn Group Limited (*Thorn*).

This presentation is not a financial product or investment advice or recommendation, offer or invitation by any person or to any person to sell or purchase securities in Thorn in any jurisdiction. This presentation contains general information only and does not take into account the investment objectives, financial situation and particular needs of individual investors. Investors should make their own independent assessment of the information in this presentation and obtain their own independent advice from a qualified financial adviser having regard to their objectives, financial situation and needs before taking any action.

No representation or warranty, express or implied, is made as to the accuracy, completeness, reliability or adequacy of any statements, estimates, opinions or other information, or the reasonableness of any assumption or other statement, contained in this presentation. Nor is any representation or warranty (express or implied) given as to the accuracy, completeness, likelihood of achievement or reasonableness of any forecasts, prospective statements or returns contained in this presentation. Such forecasts, prospective statements or returns are by their nature subject to significant uncertainties and contingencies, many of which are outside the control of Thorn.

To the maximum extent permitted by law, Thorn and its related bodies corporate, directors, officers, employees, advisers and agents disclaim all liability and responsibility (including without limitation any liability arising from fault or negligence) for any direct or indirect loss or damage which may arise or be suffered through use or reliance on anything contained in, or omitted from, this presentation.

An investment in Thorn securities is subject to investment and other known and unknown risks, some of which are beyond the control of Thorn. Thorn does not guarantee any particular rate of return or the performance of Thorn securities.

The distribution of this presentation including in jurisdictions outside Australia, may be restricted by law. Any person who receives this presentation must seek advice on and observe any such restrictions.



Group Performance Summary



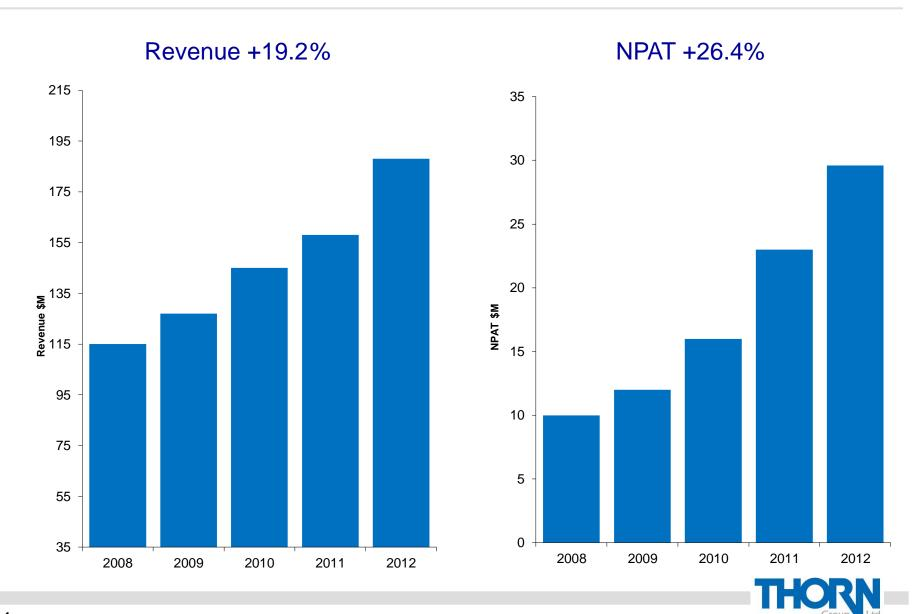
NCML – new business and restructure project garnering solid gains



¹ Cash NPAT is calculated as NPAT adjusted for the amortisation expense of NCML customer relationship intangible asset

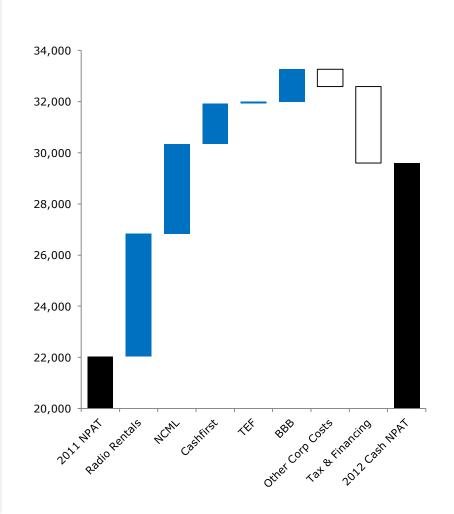
² Based on weighted average of 144m ordinary shares on issue and a restatement of the prior year as a result of entitlement offer made on 1 June 2011

Revenue & NPAT: Leveraging the base



NPAT: Strong contributions from all divisions

- □ Radio Rentals continued to grow earnings in line with increases in the base
- NCML provided its first full year earnings contribution
- Cashfirst generated its first positive contribution
- ☐ TEF in the early stages of significant growth
- BBB closed in FY11
- Other corporate costs increased inline with business growth
- Financing costs increased as debt for first quarter was significantly higher than the prior period – NCML acquisition related



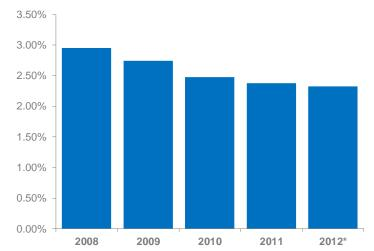


Risk: Increases in Radio Rentals, other divisions steady

- Impairment charges on the rental book increased during the period
- Rental finance lease provisioning increased on prior period due to increased repossessions and write-offs
- Cashfirst bad debt and provisioning in-line with growth in receivables at c.10%
- Conservative provisioning policy adopted for Thorn Equipment Finance at c.5%
- □ Pre debt sale recoveries in-line with prior year performance
- □ Debt sale contributed \$1.1m

In thousands of AUD	FY11	FY12
Rental		
Provisioning	4,954	6,222
Asset losses	2,063	2,594
Net Debt	1,214	1,490
Cashfirst		
Provisioning	838	589
Net Debt	829	1,293
TEF		
Provisioning	26	568

Rental Bad Debt & Asset Losses as a percentage of customer payments



^{* 2012} Net bad debt and asset losses includes the favourable impact of a one off \$1.1m debt sale



Balance Sheet: Significant underlying strength

\$30m capital raising returned net
debt to equity to pre NCML
acquisition levels of 6%

- Consumer finance leases lower due to Flat Panel and PC performance
- ☐ TEF finance lease book up tenfold
- Continued strong growth of the Cashfirst loan book
- Rental asset growth reflects strong operating lease performance – particularly furniture
- PDLs increased following acquisitions and fair value revaluations

In thousands of AUD	31 Mar 2012	Movement
Consumer finance leases	54,181	(2,207)
TEF finance leases	12,122	11,679
Cash loans	17,324	5,133
Rental assets	48,478	7,300
PDLs	6,703	1,382



Acquisition Accounting: Deferred tax gain

Goodwill and deferred tax

- ☐ Goodwill determined on a provisional basis as at March 2011
- □ Tax cost base of PDLs revised upon consolidation with Thorn tax group
- PDL tax cost base revised to greater than accounting book value giving rise to a deferred tax asset
- Deferred tax to be claimed in-line with PDL tax recognition

Amortisation – customer relationships

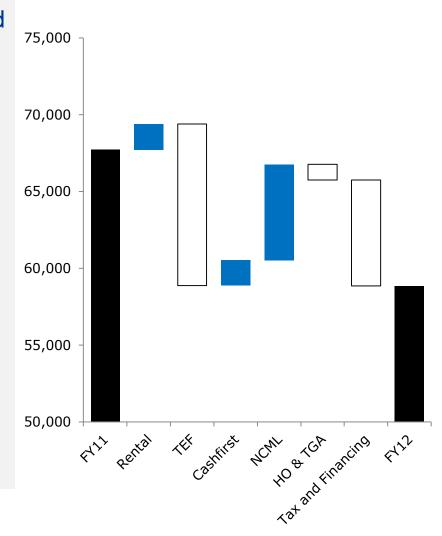
- Increased following the loss of the ATO contract
- Estimated useful life reduced to 5yrs

In thousands of AUD	31 Mar 2012	Movement
Goodwill	6,672	(7,030)
Deferred tax	7,210	7,030
Customer relationships	7,037	(1,760)



Cash Flow: Cash used in growing TEF receivables

- □ Radio Rentals operating cash impacted by \$10m timing difference of payables
- TEF book growth impacted on operating cash
- Cashfirst continued to be a drag on operating cash, but was positive to prior year as repayments on the book increased
- NCML provided its first full year cash contribution
- Other corporate costs increased in-line with business growth
- □ Tax payments rose as the prior year included the benefit of the one-off investment allowance





Consumer Rental

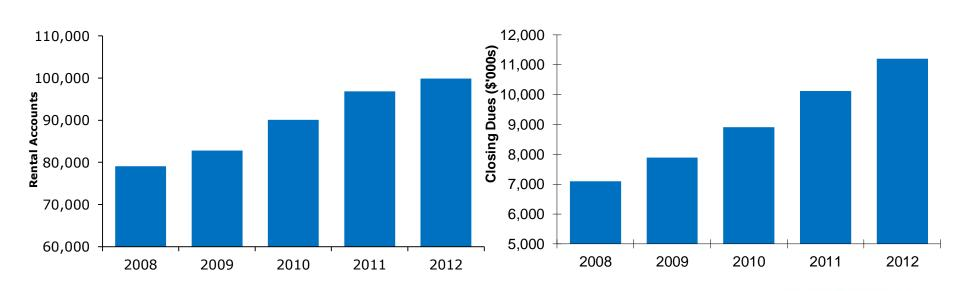






Performance: Continues to excel in a tough market

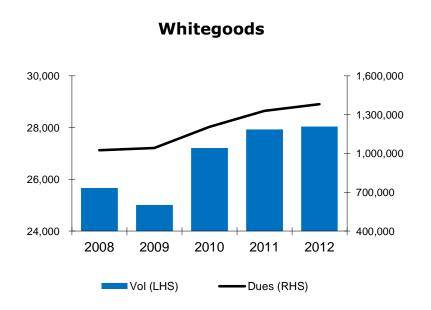
- ☐ EBITDA \$46.2m, 12% up on prior year
- Total installations revenue grew 5%
- AUR (average price per unit) increased 1% to \$47.85
- ☐ Customer growth of 3.1% and base now at 100,000
- ☐ Customer retention improved from 42% to 44%
- □ Disconnections grew 14% in-line with base growth & life curves

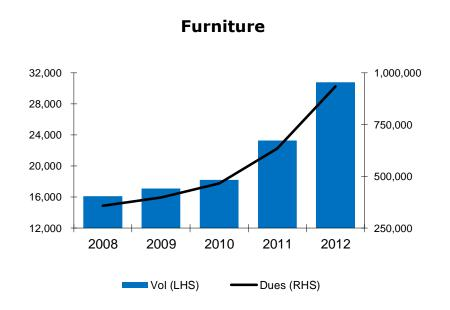




Whitegoods & Furniture perform strongly

- ☐ Strong demand for household 'necessities' continues
- Whitegoods up 4%* continued demand for larger appliances
- Furniture up 47%* increased demand for lounge and dining products
- ☐ Other categories up 17% driven by audio products introduced during the year



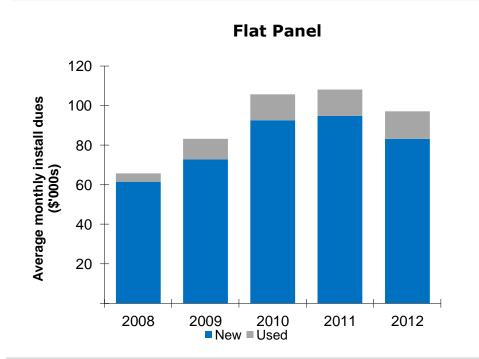


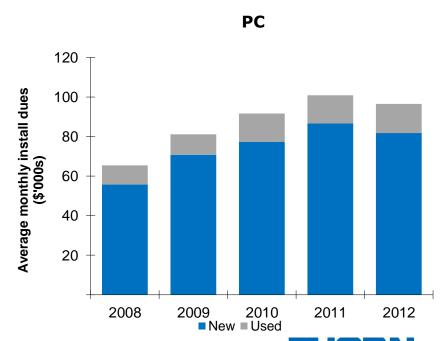


^{*} Installation revenue movement

Technology Products mature

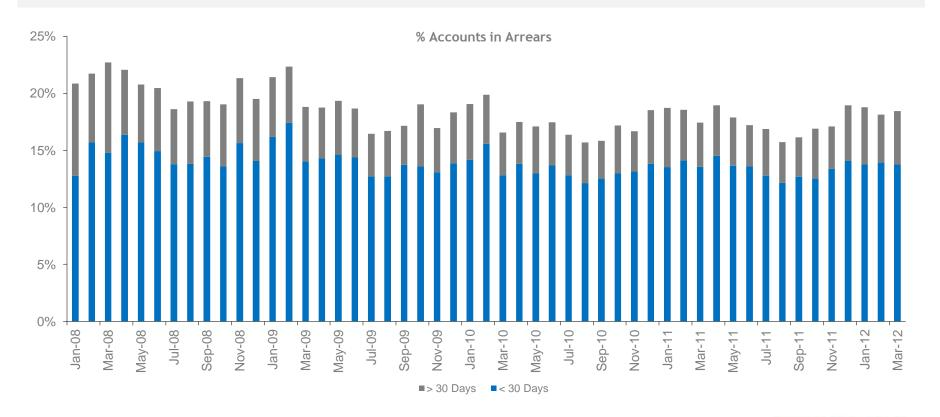
- ☐ Flat panels down 10% due to rental rate reductions (effective Jan 2011), retail price points and maturing technology
- ☐ Thorn brand now making up 42% of new flat panel installs
- □ PCs down 4% as retailers heavily discount products
- ☐ To offset decline, new products & brands will be introduced in the first half and Ultrabooks have been added





Account Delinquencies: Run-rate maintained

- □ Focus remains on providing products that suit a customer's needs and budget
- Strict guidelines for customer approvals and payment limits are audited monthly
- Introduction of hardship extension contract in April 2012 to assist customers in need





Opportunities for Growth

- ☐ Further extension of furniture ranges
- Launch of new products & brands
- Increased range of direct import Thorn product e.g. refrigerators
- Development of broader range of contracts to meet diverse customer needs
- Continued expansion and refinement of store network structure:
 - All initiatives showing strong results to-date
 - Transition from single Full Service Branch (FSB) to multi outlet footprint
 - One Person Branches' in regional areas
 - 'Kiosks' and 'showrooms' in metropolitan areas
 - Up to 5 additional outlets in FY13 dependent on quality of available locations



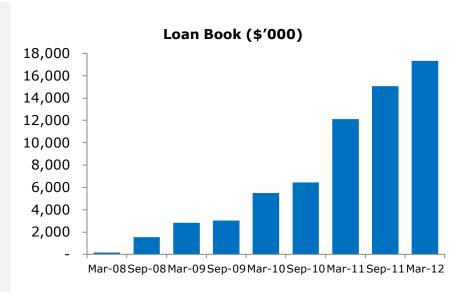
cashfirst : Loan book now \$17.3m

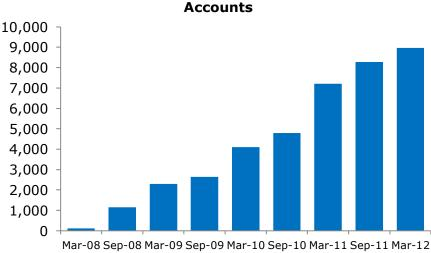
Performance

- EBITDA \$1.2m versus prior year loss
- Originations \$11.1m in-line with prior year
- □ Refinancing increased to \$2.4m; up 100%
- ☐ Closing book \$17.3m
- Average loan value up to \$2,400
- ☐ Consistent approval rates at 15-20%
- ☐ Annualised write-off rate c.10%

Opportunities for Growth

- Specialist GM to be appointed
- Expand offerings & develop new products to appeal to a broader market









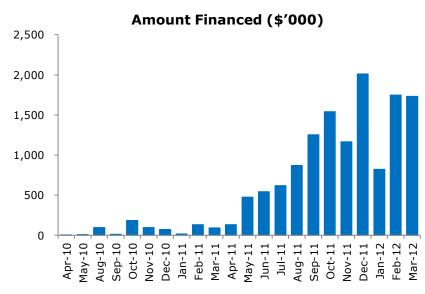
: Investment made for future returns

Performance

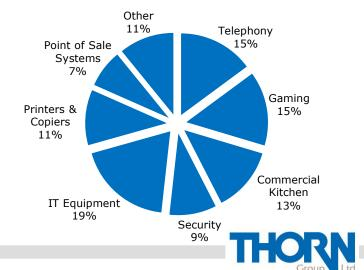
- EBITDA \$500k; in-line with prior year
- Originations \$13m versus \$1m in prior period
- Average deal size \$20k
- Diversified range of products financed
- TAB relationship enhanced via investment in dedicated resources
- ☐ Resources added to grow the book

Opportunities for Growth

- Expand geographic footprint
- Increase vendor and introducer relationships



FY12 Deals split by product





:Positioning for growth

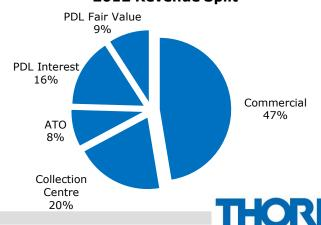
Performance

- EBITDA generated \$4.5m; ex ATO \$4.1m
- Revenue generated \$21m; ex the ATO \$19.3m
- Consumer collections were well maintained
- □ PDL collections outperformed initial estimates and led to revaluation gains
- □ Interest now charged on PDLs purchased since Sep 2011
- Commercial collections impacted by economic effects on clients with lower levels of legal claims

Opportunities for Growth

- □ PDL investment targeting \$8m to \$10m in FY13
- Increased business development and marketing focus
- Business restructure and streamlining of operations
- Development of 'credit lifecycle' model
- Geographic expansion

2012 Revenue Split





_	A unique means for customers to access a quality used motor vehicle
ш	Rental of a fully maintained vehicle for 12 months – removes uncertainty of costs
	Potential for consumer to obtain finance to purchase a vehicle after 12 months of continuous payments – credit qualifying
	Leverages core competencies of Thorn Group
	Very positive market research response from broad range of demographics
	Significant market size and opportunity
	A major 'need' item for families
	Trial to commence in the second half of FY13
	Will require significant capital to grow



Proposed Legislative Changes: No issues

Small amount credit contracts
☐ Thorn offers unsecured personal loans between \$1,000 and \$5,000
☐ Thorn does not offer 'payday' loans
■ Not materially impacted by proposed reforms
☐ Thorn supports Government action
Closing of NCCP licensing loophole – 'indefinite length leases'
□ Some rental businesses avoid regulation with rental agreements of 'indefinite length'
■ Exempts such businesses from licensing under NCCP and hence Responsible Lending requirements
□ Consumer impacts
☐ Government acting but very slow



Company Strengths and Outlook

Group Strong core business with substantial recurring revenue streams generating significant operating cash Solid capital base to enable expansion & healthy ROCE Growth initiatives gaining traction and well positioned for increased contribution By Division Resilient rental business with further opportunities to grow Continue to evolve and expand Cashfirst offerings Emergence of Thorn Equipment Finance as a key segment Solid growth of NCML through new initiatives in business development Outlook: Market factors may slow growth rate Continued investment in strategic initiatives will impact short term – but generate longer term rewards



Overview of Thorn Group



